UNITED STATES SECURITIES AND EXCHANGE COMMISSION

Washington, D.C. 20549

SCHEDULE 14A

Proxy Statement Pursuant to Section 14(a) of the Securities Exchange Act of 1934 (Amendment No.)

Filed by the Registrant x

Filed by a Party other than the Registrant o

Check the appropriate box:

- Preliminary Proxy Statement 0
- Confidential, for Use of the Commission Only (as permitted by Rule 14a-6(e)(2)) 0
- 0 **Definitive Proxy Statement**
- 0 Definitive Additional Materials
- Х Soliciting Material under §240.14a-12

SONUS NETWORKS, INC.

(Name of Registrant as Specified In Its Charter)

(Name of Person(s) Filing Proxy Statement if other than the Registrant)

Paym	ent of F	iling Fee (Check the appropriate box):					
х	No fee required.						
0	Fee computed on table below per Exchange Act Rules 14a-6(i)(1) and 0-11.						
	(1)	Title of each class of securities to which transaction applies:					
	(2)	Aggregate number of securities to which transaction applies:					
	(3)	Per unit price or other underlying value of transaction computed pursuant to Exchange Act Rule 0-11 (set forth the amount on which the filing fee is calculated and state how it was determined):					
	(4)	Proposed maximum aggregate value of transaction:					
	(5)	Total fee paid:					
0	Fee p	Fee paid previously with preliminary materials.					
0	Chec	Check box if any part of the fee is offset as provided by Exchange Act Rule 0-11(a)(2) and identify the filing for which the offsetting fee was paid					
	(1)	ously. Identify the previous filing by registration statement number, or the Form or Schedule and the date of its filing. Amount Previously Paid:					
	(2)	Form, Schedule or Registration Statement No.:					
	(3)	Filing Party:					
	(4)	Date Filed:					

Beginning April 17, 2017, Sonus Networks, Inc., a Delaware corporation ("Sonus"), provided the materials contained in this Schedule 14A in communications to certain of its stockholders. The materials are filed herewith pursuant to Rule 14a-12.

Important Additional Information and Where to Find It

Sonus intends to file a definitive proxy statement (the "2017 Proxy Statement") with the U.S. Securities and Exchange Commission (the "SEC") in connection with its 2017 annual meeting of stockholders (the "2017 Annual Meeting"). Stockholders are urged to read the 2017 Proxy Statement carefully when it becomes available, before making any voting decisions, because it contains important information. Stockholders will be able to obtain the 2017 Proxy Statement, any amendments or supplements thereto and other documents filed by Sonus with the SEC free of charge at the SEC's website at www.sec.gov or at Sonus' own website at http://investors.sonusnet.com.

Participants in Solicitation

Sonus and its directors and executive officers may be deemed to be participants in any solicitation of proxies from Sonus stockholders in connection with the matters to be considered at the 2017 Annual Meeting. Information about Sonus' directors and executive officers is available in Sonus' 2016 proxy statement, filed with the SEC on April 28, 2016 (the "2016 Proxy Statement"), in connection with its 2016 annual meeting of stockholders. To the extent holdings of

Sonus' securities by Sonus' directors and executive officers have changed since the amounts stated in the 2016 Proxy Statement, such changes have been reflected on Statements of Changes in Beneficial Ownership on Form 4 filed with the SEC.

Important Information Regarding Forward-Looking Statements

This Schedule 14A contains "forward-looking statements" within the meaning of the U.S. Private Securities Litigation Reform Act of 1995, which are subject to a number of risks and uncertainties. All statements other than statements of historical facts contained in this Schedule 14A, including statements in the "Financial Results Driven by Cost Management" section of the presentation, and statements regarding Sonus' future results of operations and financial position, industry developments, business strategy, plans and objectives of management for future operations and plans for future cost reductions are forwardlooking statements. Without limiting the foregoing, the words "anticipates", "believes", "could", "estimates", "expects", "intends", "may", "plans", "seeks" and other similar language, whether in the negative or affirmative, are intended to identify forward-looking statements, although not all forward-looking statements contain these identifying words. Forward-looking statements are based on Sonus' current expectations and assumptions regarding 'its business, the economy and other future conditions. Because forward-looking statements relate to the future, they are subject to inherent uncertainties, risks and changes in circumstances that are difficult to predict. Sonus' actual results could differ materially from those anticipated in these forward-looking statements as a result of various factors, including, but not limited to: the timing of customer purchasing decisions and Sonus' recognition of revenues; economic conditions; Sonus' ability to recruit and retain key personnel; difficulties supporting Sonus' strategic focus on channel sales; difficulties retaining and expanding Sonus' customer base; difficulties leveraging market opportunities; the impact of restructuring and cost-containment activities; Sonus' ability to realize benefits from the Taqua, LLC ("Taqua") acquisition and the Treq Labs, Inc. ("Treq") asset acquisition; the effects of disruption from the Taqua and Treq transactions, making it more difficult to maintain relationships with employees, customers, business partners or government entities; the success implementing the integration strategies of Taqua and Treq assets; litigation and the ongoing SEC inquiry; actions taken by significant stockholders; difficulties providing solutions that meet the needs of customers; market acceptance of Sonus' products and services; rapid technological and market change; Sonus' ability to protect its intellectual property rights: Sonus' ability to maintain partner, reseller, distribution and vendor support and supply relationships: higher risks in international operations and markets; the impact of increased competition; currency fluctuations; changes in the market price of Sonus' common stock; and/or failure or circumvention of Sonus' controls and procedures. Important factors that could cause actual results to differ materially from those in these forwardlooking statements are discussed in the "Risk Factors", "Management's Discussion and Analysis of Financial Condition and Results of Operations", and "Quantitative and Qualitative Disclosures About Market Risk" sections in Sonus' filings with the SEC. Forward-looking statements involve known and unknown risks, uncertainties and other factors that may cause Sonus' actual results, performance or achievements to be materially different from any future results, performance or achievements expressed or implied by the forward-looking

statements. Sonus therefore cautions you against relying on any of these forward-looking statements. Also, any forward-looking statement made by Sonus in this Schedule 14A speaks only as of the date of this Schedule 14A. Factors or events that could cause Sonus' actual results to differ may emerge from time to time, and it is not possible for Sonus to predict all of them. Sonus undertakes no obligation to publicly update any forward-looking statement, whether as a result of new information, future developments or otherwise, except as may be required by law.

Stockholder Communication and Slide Presentation

Beginning April 17, 2017, Sonus sent the following form of communication, including the accompanying slide presentation, to certain of its stockholders:

Dear [Name]: Attached are a few slides highlighting Sonus Networks' pay for performance strategy, in general, and our incentive compensation tools and metrics, in particular. We know this is a particularly busy time, but we would appreciate the opportunity to schedule a call with you and one of our Compensation Committee members to explain the progress the company has made towards the goals it has set, and to hear any comments, questions or suggestions you may have. Thank you in advance for your consideration. Sincerely, Jeff Snider, Chief Administrative Officer


Sonus Networks, Inc. Compensation Practices Update Spring 2017





CAUTIONARY NOTE REGARDING FORWARD-LOOKING STATEMENTS

This presentation contains "forward-looking statements" within the meaning of the U.S. Private Securities Litigation Reform Act of 1995, which are subject to a number of risks and uncertainties. All statements other than statements of historical facts contained in this presentation, including statements in the section "Financial Results Driven by Cost Management", and statements regarding our future results of operations and financial position, industry developments, business strategy, plans and objectives of management for future operations and plans for future cost reductions are forward-looking statements. Without limiting the foregoing, the words "anticipates", "believes", "could", "estimates", "expects", "intends", "may", "plans", "seeks" and other similar language, whether in the negative or affirmative, are intended to identify forward-looking statements, although not all forward-looking statements contain these identifying words. Forward-looking statements are based on our current expectations and assumptions regarding our business, the economy and other future conditions. Because forward-looking statements relate to the future, they are subject to inherent uncertainties, risks and changes in circumstances that are difficult to predict. Our actual results could differ materially from those anticipated in these forward-looking statements as a result of various factors, including, but not limited to: the timing of customer purchasing decisions and our recognition of revenues; economic conditions; our ability to recruit and retain key personnel; difficulties supporting our strategic focus on channel sales; difficulties retaining and expanding our customer base; difficulties leveraging market opportunities; the impact of restructuring and cost-containment activities; our ability to realize benefits from the Taqua, LLC ("Taqua") acquisition and the Treq Labs, Inc. ("Treo") asset acquisition; the effects of disruption from the Taqua and Treq transactions, making it more difficult to maintain relationships with employees, customers, business partners or government entities; the success implementing the integration strategies of Taqua and Treq assets; litigation and the ongoing SEC inquiry; actions taken by significant stockholders; difficulties providing solutions that meet the needs of customers; market acceptance of our products and services; rapid technological and market change; our ability to protect our intellectual property rights; our ability to maintain partner, reseller, distribution and vendor support and supply relationships; higher risks in international operations and markets; the impact of increased competition; currency fluctuations; changes in the market price of our common stock, and/or failure or circumvention of our controls and procedures. Important factors that could cause actual results to differ materially from those in these forward-looking statements are discussed in the "Risk Factors", "Management's Discussion and Analysis of Financial Condition and Results of Operations", and "Quantitative and Qualitative Disclosures About Market Risk" sections in our filings with the SEC. Forward-looking statements involve known and unknown risks, uncertainties and other factors that may cause our actual results, performance or achievements to be materially different from any future results, performance or achievements expressed or implied by the forward-looking statements. We therefore caution you against relying on any of these forward-looking statements. Also, any forward-looking statement made by us in this presentation speaks only as of the date of this presentation. Factors or events that could cause our actual results to differ may emerge from time to time, and it is not possible for us to predict all of them. We undertake no obligation to publicly update any forward-looking statement, whether as a result of new information, future developments or otherwise, except as may be required by law.



Financial Results Driven by Cost Management

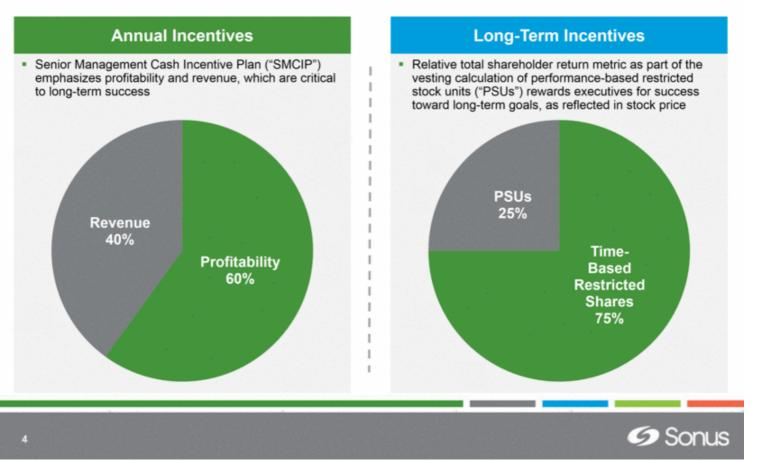
- The Company experienced modest revenue growth in 2016, but significantly improved profitability through margin expansion and cost cutting
- Improved profitability will be used to drive our <u>revenue growth strategies</u> for providing security for real-time internet-based communications



🥏 Sonus

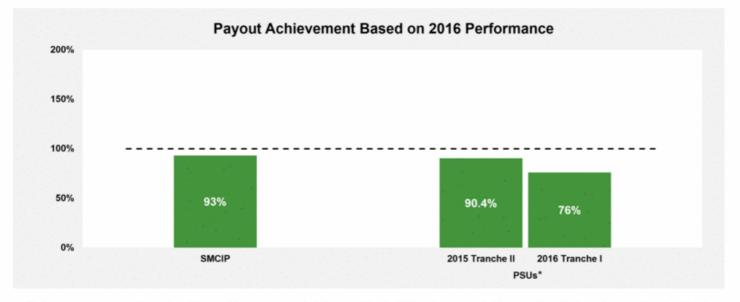
Compensation Practices – Program Design

Our incentive programs are designed to support our long-term business strategy



Compensation Practices – 2016 Achievement

Variable compensation payouts tied to 2016 performance were below target, demonstrating alignment of Company performance and compensation



* The percentages represent the number of shares of Sonus common stock that vested for the 2016 performance period in connection with the performance-based restricted stock units ("PSUs") granted on March 16, 2015 ("2015 Tranche II") and April 1, 2016 ("2016 Tranche I"), respectively. The PSUs relating to the 2015 Tranche II vested at 90.4% of target for the 2016 performance period. The PSUs relating to the 2016 performance period ward's 2016 performance period performance period ward's 2016 performance period ward's 2016



Bonus and performance-based equity payouts commensurate with absolute and relative company performance result in alignment of pay and performance



Methodology and Assumptions:

- 'CEO Pay Opportunity' means the sum of the base salary, target bonus and grant date fair value of long-term incentive awards of the CEO for the applicable year

- "Realizable Value" means the sum of the base salary and target bonus the CEO received for that applicable year plus the value of the long-term incentive awards at December 31, 2016 - "TSR" means total shareholder return


- FY14 salary and FY13-14 SMCIP opportunity reflect impact of stock-for-cash election premium

FY13 and FY14 realizable base salary reflects the value of stock-for-salary at the respective fiscal year end prices

FY13 and FY14 realizable SMCIP reflects value on date of vesting
FY14 base salary includes \$29,167 which was cash paid to CEO in connection with raise

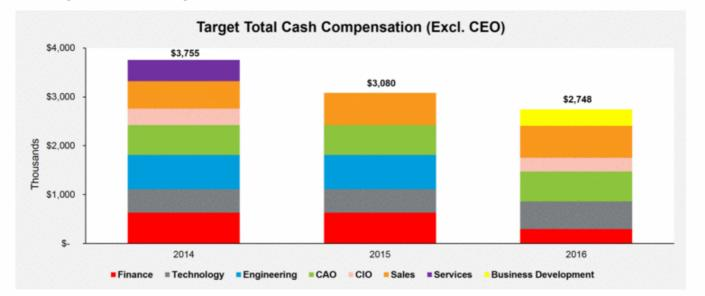
- Outstanding PSUs valued at target

- Outstanding r oos valded at target



Compensation Practices Other Factors to Consider

Streamlined Executive Team Has Resulted in Decreased Aggregate Compensation Expense



CEO's Behavior Closely Aligned with Interests of Shareholders

CEO purchased over \$6M of stock in the open market



Responsiveness to Shareholder Feedback

What We Did in Response to Shareholder Feedback

- Established <u>fixed financial metrics</u> for our cash bonus plans, based on revenue and profitability
- Added <u>performance awards</u> to our equity incentive compensation mix
- Instituted <u>share ownership guidelines</u> for our executives and board members
- Adopted a formal <u>clawback policy</u> with respect to our incentive compensation plans

What We've Always Done

- Independent compensation consultant
- Annual market-based review of compensation levels
- Annual risk assessment of compensation plans and policies

Responsiveness to Shareholder Feedback

What We Stopped Doing in Response to Shareholder Feedback

- We did <u>not</u> exercise discretion to <u>enhance</u> bonus achievement discretion exercised <u>only</u> to <u>reduce</u> cash bonus payouts
- X We did <u>not</u> exercise discretion in determining achievement of performance-based equity awards

What We've Never Done

- ✗ No gross-up provisions
- X No pension plans or other post-employment benefit plans
- X No severance multipliers in excess of two times pay
- X No multi-year guaranteed incentive awards for executives

- Sonus Networks, Inc. ("Sonus") intends to file a definitive proxy statement (the "2017 Proxy Statement") with the U.S. Securities and Exchange Commission (the "SEC") in connection with its 2017 annual meeting of stockholders (the "2017 Annual Meeting"). Stockholders are urged to read the 2017 Proxy Statement carefully when it becomes available, before making any voting decisions, because it contains important information. Stockholders will be able to obtain the 2017 Proxy Statement, any amendments or supplements thereto and other documents filed by Sonus with the SEC free of charge at the SEC's website at www.sec.gov or at Sonus' own website at http://investors.sonusnet.com.
- Sonus and its directors and executive officers may be deemed to be participants in any solicitation of proxies from Sonus stockholders in connection with the matters to be considered at the 2017 Annual Meeting. Information about Sonus' directors and executive officers is available in Sonus' 2016 proxy statement, filed with the SEC on April 28, 2016 (the "2016 Proxy Statement"), in connection with its 2016 annual meeting of stockholders. To the extent holdings of Sonus' securities by Sonus' directors and executive officers have changed since the amounts stated in the 2016 Proxy Statement, such changes have been reflected on Statements of Changes in Beneficial Ownership on Form 4 filed with the SEC.

Sonus

Appendix A – Discussion of Non-GAAP Financial Measures

Sonus management uses several different financial measures, both GAAP and non-GAAP, in analyzing and assessing the overall performance of the business, making operating decisions, planning and forecasting future periods, and determining payments under compensation programs. Our annual financial plan is prepared both on a GAAP and non-GAAP basis, and the non-GAAP annual financial plan is approved by our board of directors. Continuous budgeting and forecasting for revenue and expenses are conducted on a non-GAAP basis (in addition to GAAP) and actual results on a non-GAAP basis are assessed against the annual financial plan. We consider the use of non-GAAP financial measures helpful in assessing the core performance of our continuing operations and liquidity, and when planning and forecasting future periods. By continuing operations, we mean the ongoing results of the business excluding certain expenses and credits, including, but not limited to: stock-based compensation, amortization of intangible assets, patent litigation settlement expense, depreciation expense for an abandoned facility, acquisition-related expense, restructuring and certain gains included in other income (expense). We consider the use of non-GAAP earnings (loss) per share helpful in assessing the performance of the continuing operations of our business. While our management uses non-GAAP financial measures as a tool to enhance their understanding of certain aspects of our financial performance, our management does not consider these measures to be a substitute for, or superior to, GAAP measures. In addition, our presentations of these measures may not be comparable to similarly titled measures used by other companies. These non-GAAP financial measures should not be considered alternatives for, or in isolation from, the financial information prepared and presented in accordance with GAAP.

Investors are cautioned that there are material limitations associated with the use of non-GAAP financial measures as an analytical tool. In particular, many of the adjustments to Sonus' financial measures reflect the exclusion of items that are recurring and will be reflected in our financial results for the foreseeable future.

Stock-based compensation is different from other forms of compensation, as it is a non-cash expense. For example, a cash salary generally has a fixed and unvarying cash cost. In contrast, the expense associated with an equity-based award is generally unrelated to the amount of cash ultimately received by the employee, and the cost to us is based on a stock-based compensation valuation methodology and underlying assumptions that may vary over time. We believe that excluding non-cash stock-based compensation expense from our operating results facilitates the comparison of our financial statements to our historical operating results and to other companies in our industry.



Appendix A – Discussion of Non-GAAP Financial Measures (continued)

We exclude the amortization of acquired intangible assets from non-GAAP expense and income measures. These amortization amounts are inconsistent in frequency and amount and are significantly impacted by the timing and size of acquisitions. Although we exclude amortization of acquired intangible assets from our non-GAAP expenses, we believe that it is important for investors to understand that intangible assets contribute to revenue generation. We believe that excluding the non-cash amortization of intangible assets facilitates the comparison of our financial results to our historical operating results and to other companies in our industry as if the acquired intangible assets had been developed internally rather than acquired.

In June 2016, we recorded \$0.6 million of patent litigation settlement costs. This amount is included as a component of General and administrative expense; however, we believe that such patent litigation settlement costs are not part of our core business or ongoing operations. Accordingly, we believe that excluding this patent litigation settlement expense facilitates the comparison of our financial results to our historical operating results and to other companies in our industry.

During the second quarter of 2015, we reached an agreement with the landlord of one of our previously restructured facilities to vacate the facility without penalty or future payments. As a result, we were able to vacate the facility earlier than originally planned. In connection with this settlement, we recorded incremental depreciation expense to account for the change in estimated life of the fixed assets related to this facility. We believe that excluding this incremental depreciation expense facilitates the comparison of our financial results to our historical operating results and to other companies in our industry, as such incremental depreciation expense is not related to our ongoing operations or our core business activities.

We consider certain transition, integration and other acquisition-related costs to be unpredictable and dependent on a significant number of factors that may be outside of our control. We do not consider these acquisition-related costs to be related to the continuing operations of the acquired business or the Company. In addition, the size, complexity and/or volume of an acquisition, which often drives the magnitude of acquisition-related costs, may not be indicative of such future costs. We believe that excluding acquisition-related costs facilitates the comparison of our financial results to our historical operating results and to other companies in our industry.




Appendix A – Discussion of Non-GAAP Financial Measures (continued)

We have recorded restructuring expense to streamline operations and reduce operating costs by closing and consolidating certain facilities and reducing our worldwide workforce. Additionally, as previously announced, we expect to record restructuring expense in connection with new restructuring initiatives over the next twelve months. We review our restructuring accruals regularly and record adjustments (both expense and credits) to these estimates as required. We believe that excluding restructuring expense and credits facilitates the comparison of our financial results to our historical operating results and to other companies in our industry, as there are no future revenue streams or other benefits associated with these costs.

In July 2016, we sold the Network Equipment Technologies, Inc. domain name to a third party and recognized a gain, net of commission and fees, of \$0.8 million, and in October 2016, we sold a block of IP addresses which we had acquired in connection with our acquisition of PT and recognized a gain, net of commission and fees, of \$0.5 million. In October 2015, we sold the PT domain name and recognized a gain, net of commission and fees, of \$0.9 million. These amounts are included as components of Other Income, net in the respective fiscal years. We believe that such gains are not part of our core business or ongoing operations. Accordingly, we believe that excluding the other income arising from this sale facilitates the comparison of our financial results to our historical results and to other companies in our industry.

We believe that providing non-GAAP information to investors, in addition to the GAAP presentation, will allow investors to view the financial results in the way management views the operating results. We further believe that providing this information helps investors to better understand our financial performance and evaluate the efficacy of the methodology and information used by our management to evaluate and measure such performance.



Appendix A – Discussion of Non-GAAP Financial Measures (continued)

	FY15		FY16	
GAAP loss per share	\$	(0.64)	\$	(0.28)
Stock-based compensation expense		0.45		0.40
Amortization of intangible assets		0.14		0.15
Patent litigation settlement expense		-		0.01
Depreciation expense for abandoned facility		0.01		-
Acquisition-related expense		*		0.02
Restructuring		0.04		0.06
Gains on sales of domain names and IP address blocks		(0.02)		(0.03)
Non-GAAP diluted earnings (loss) per share	\$	(0.02)	\$	0.33

* Less than \$0.01 impact on loss per share